## Find a Doctor or Facility for following plans:





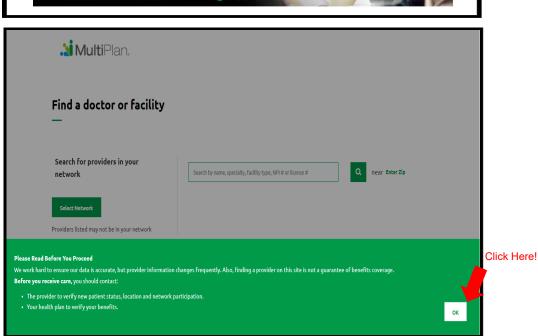
Click Here!



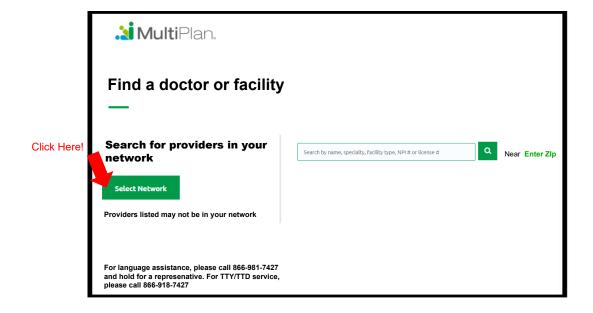
- Click on Find a Provider



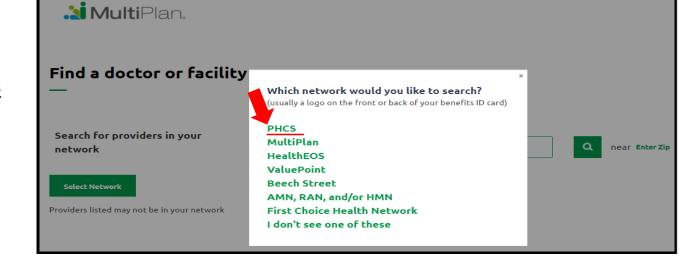




5. Click on Select Network



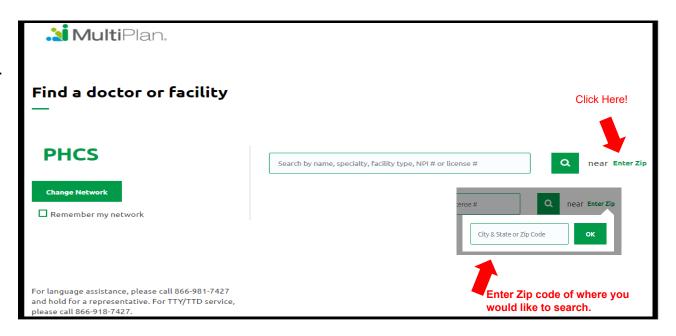
6. Select PHCS



Do you see any of these statements on your Find a docto benefits ID card? (usually immediately below the logo) **Click** On the appropriate statement that appears on top right corner of 7. Select the your ID Card statement that is on **Healthy Directions** your ID card. Search for provide **Extended PPO** near Enter Zip network **Limited Benefit Plan Practitioner Only Hospital Only** Practitioner Plus Ancillary @ASE | Bronze @ASE | Silver **Preventive Services Only** Providers listed may not **Specific Services** I don't see any of these statements

**Multi**Plan.

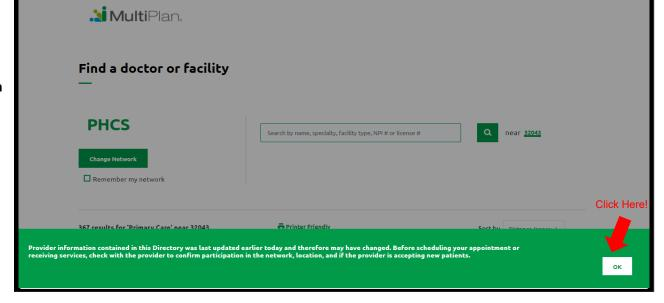
8. Select Enter Zip.

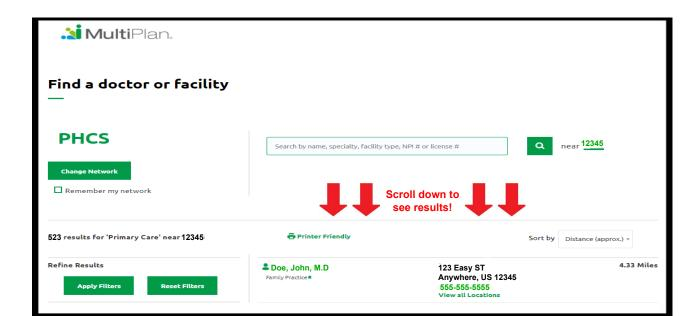


9. Enter your search.



- 10. Read information in Green
- 11. Select OK.





12. Scroll Down to see results.

13. Call the Provider to set up appointment, and verify insurance.